Rondo DUO® Exposed Grid Ceiling System Seismic Design Form

Date

Contractor Name

Project Name

Project Stage

Building Data

Country Location

Building Importance Level 2 3 4
Note: For New Zealand, importance Level 5 buildings require a specific design. Contact your Rondo Technical Representative for details.

Site Sub-Soil Class

A/Ae (Strong Rock)

B/Be (Rock)

C/Ce (Shallow Soil - Most Conservative)

D/De (Deep or Soft Soil)

E/Ee (Very Soft Soil)

Imposed Load

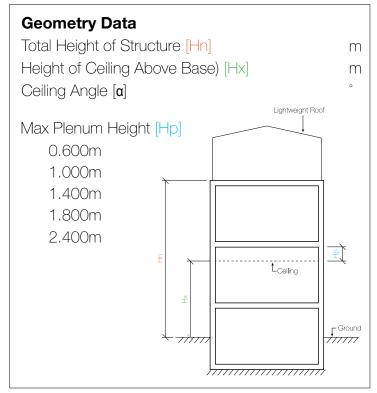
Ceiling Tile Weight	kg/m²
Insulation	kg/m²
Other	kg/m²
Total Lining Weight	kg/m²

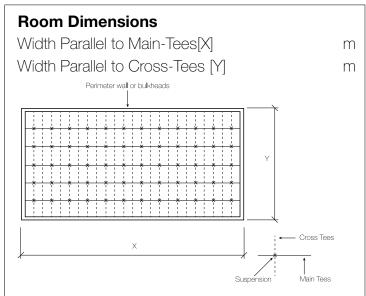
Service Load Data

Service Load [U] kg/m² (min 3.0 kg/m²)

DUO® Installation Details

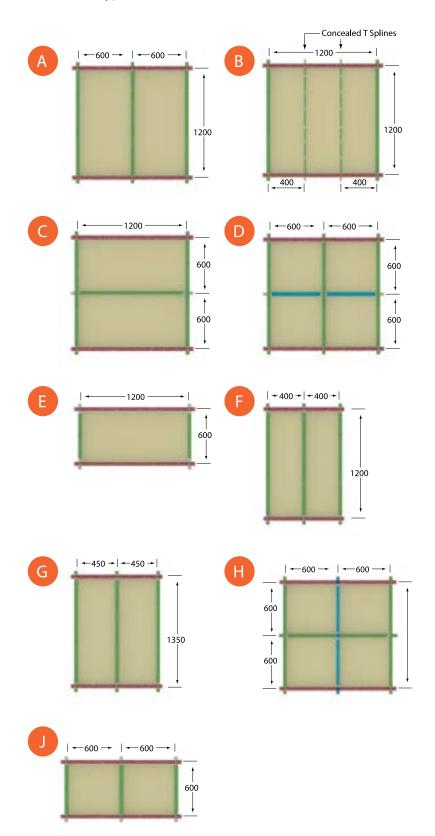
Grid Type (Refer to Page 2)	A (DUO 1-2)	B (DUO 1-2)
	C (DUO 1-2)	D (DUO 1-2)
	E (DUO 1-2)	F (DUO 1-2)
	G (DUO 1-2)	H (DUO 1-2)
	J (DUO 1-2)	







DUO® Grid Type





Please email the completed form to your Rondo Technical Representative or rondo@rondo.com.au