# Rondo DONN® Exposed Grid Ceiling System Seismic Design Form

Date

Contractor Name

Project Name

Project Stage

## **Building Data**

Country Location

Building Importance Level 2 3 4 Note: For New Zealand, importance Level 5 buildings require a specific design. Contact your Rondo Technical Representative for details.

Site Sub-Soil Class

A/Ae (Strong Rock)

B/Be (Rock)

C/Ce (Shallow Soil - Most Conservative)

D/De (Deep or Soft Soil)

E/Ee (Very Soft Soil)

### **Imposed Load**

Ceiling Tile Weight	kg/m²
Insulation	kg/m²
Other	kg/m²
Total Lining Weight	kg/m <sup>2</sup>

#### **Service Load Data**

Service Load [U] kg/m² (min 3.0 kg/m²)

## **DONN® Installation Details**

Grid Type A B C D E (Refer to Page 2) F G H J

Suspension Method

ø2.5mm wire through MT bulb/head

ø2.5mm wire through MT web

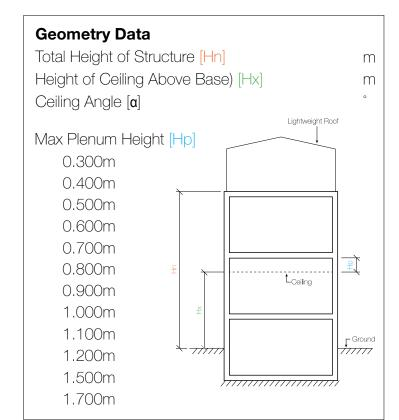
Using a DXCL clip to MT

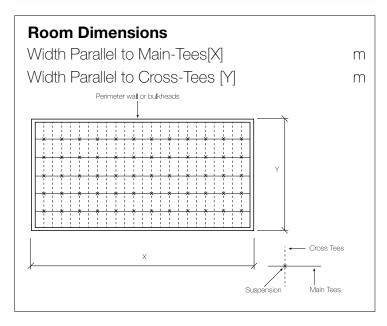
Using a DXDF strap to MT

Main Tee DX1H DX1

Cross Tee DX2H DX2

DX3 DX4

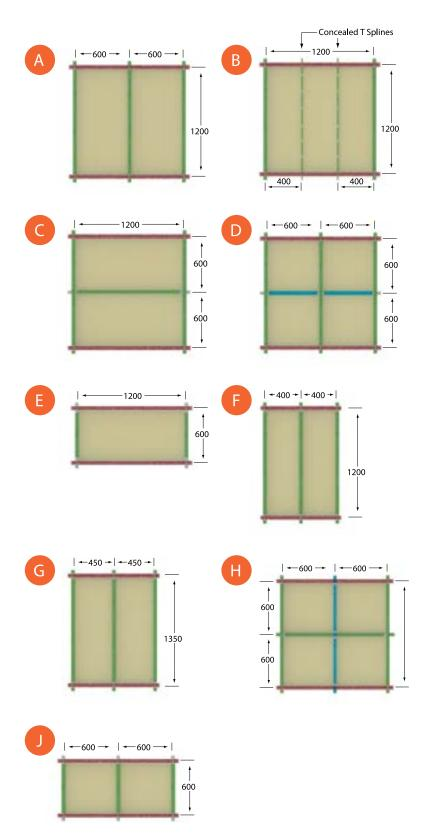






www.rondoglobal.com

## **DONN®** Grid Type





Please email the completed form to your Rondo Technical Representative or rondo@rondo.com.au